







Untangling the threads

November 12, 2024. Salt Lake City



Alan Clucas
Staff Software Engineer



pipekit



JM (Jason Meridth) Senior Software Engineer

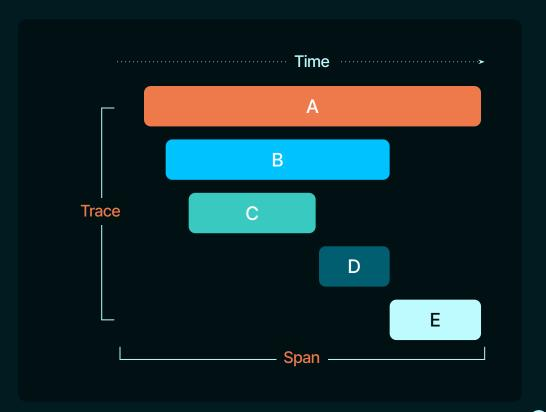
GitHub





What is a trace?

Traces consist of spans
Spans start and stop in time
Spans can have child spans
Spans can have attributes
Events are timestamps inside a span

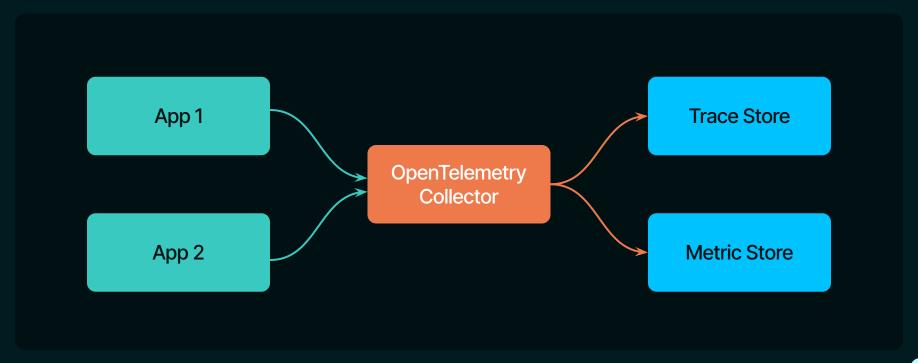






OpenTelemetry collector

OpenTelemetry recommended architecture



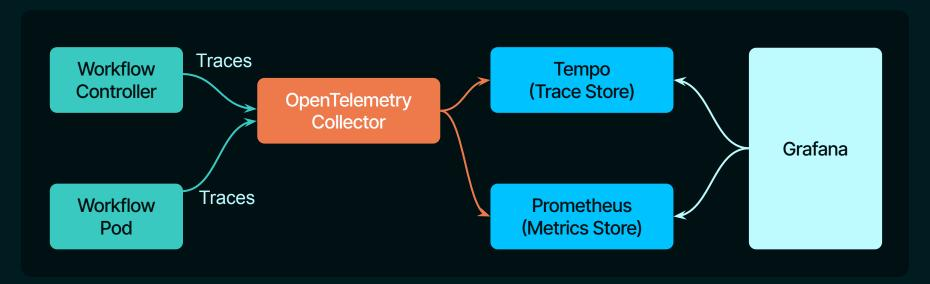




Architecture details

Specifics:

- Sending traces into the collector
- Storing traces and metrics in Grafana stack
- Visualising with Grafana



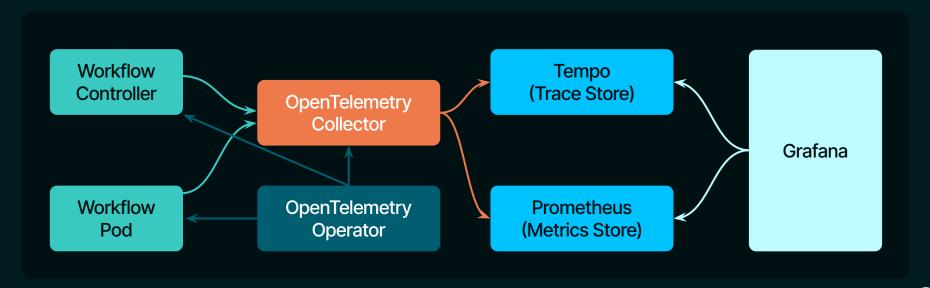




OpenTelemetry operator

Operator is

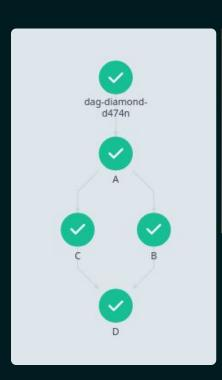
- Managing collector
- And controlling delivery

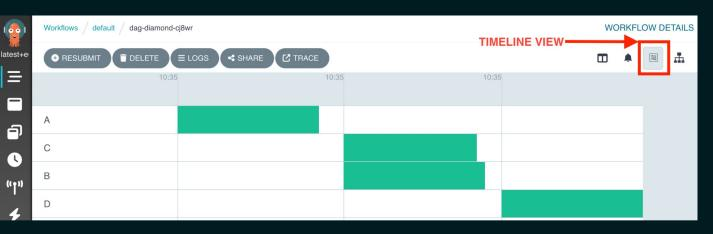






Demo DAG Diamond

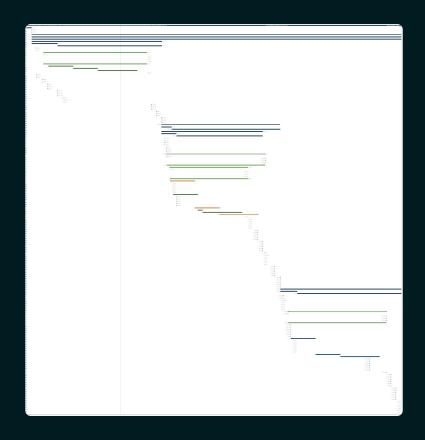









A full trace of the same







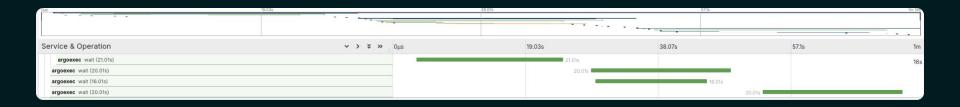
A full trace of the same







Just the nodes







Tracing inside the pods

Example of tracing in a pod

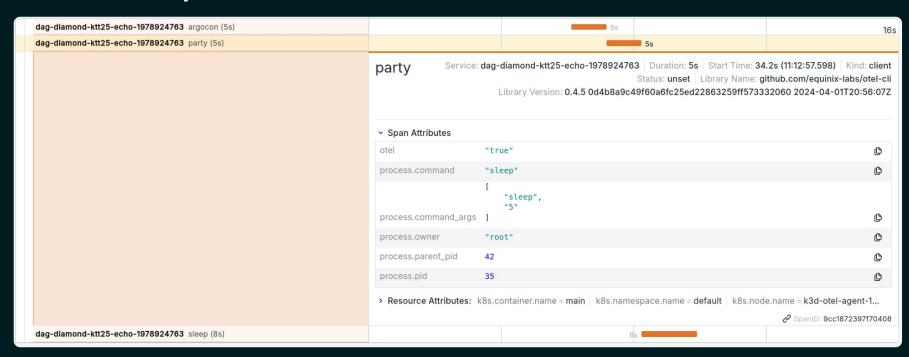
```
export TRACEPARENT="${ARGO_OTEL_traceparent}"
export OTEL_EXPORTER_OTLP_PROTOCOL=grpc
/otel-cli exec --name argocon sleep 5
/otel-cli exec --name party sleep $((1 + $RANDOM % 5)))
/otel-cli exec --name sleep sleep 8
```







Inside the pods









Pending workflows

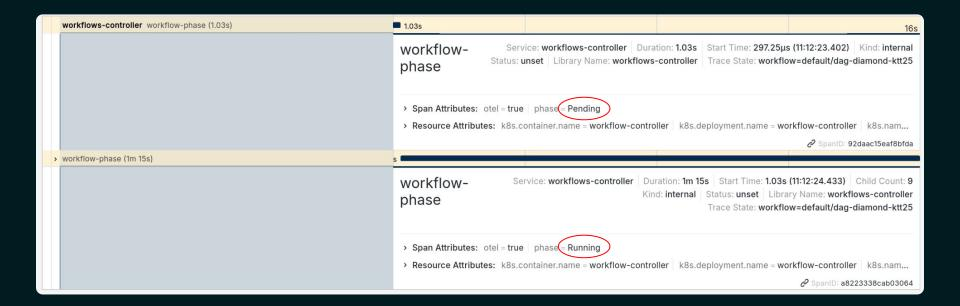
Service & Operation		~ >	* »	»	Оµѕ	19.03s	38.07s	57.1s	1m
	workflows-controller workflow-phase (1.03s)				1.03s				16s
1	workflow-phase (1m 15s)				s ⊏				







Pending workflows







All the action

Pending workflows

This one takes 7 minutes?

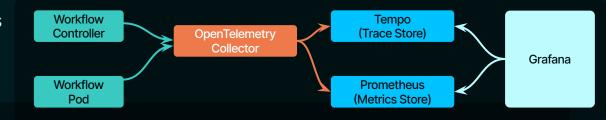






Span metrics

Connectors are specialized components that bridge the different pipelines within the OpenTelemetry Collector.



connectors:

spanmetrics:

namespace: span.metrics

dimensions:

- name: phase





How much are we limited by parallelism

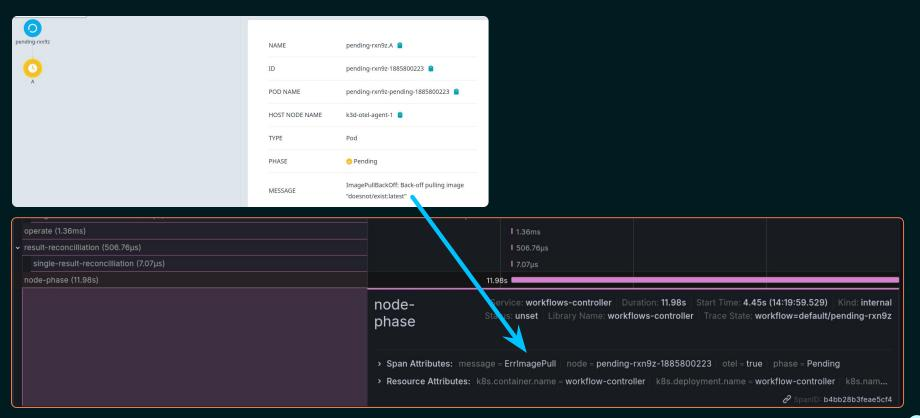
sum(span metrics duration milliseconds sum{phase="Pending", span name="workflow-phase"}/1000)







Node Pending





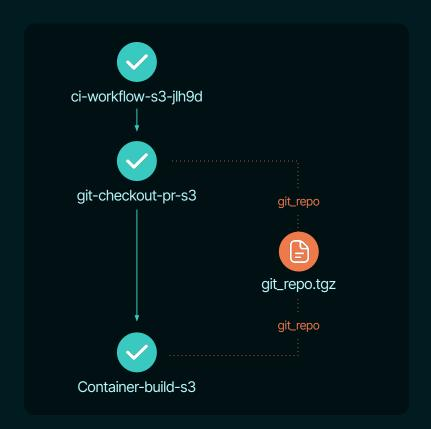


CI Example

Two steps

- 1 Checkout Repo
 - Store this as an artifact
- 2 Build docker image using BuildKit
 - Repo comes in as an artifact
 - BuildKit has tracing support

Here we are building workflows CLI+UI This is a multistage Dockerfile

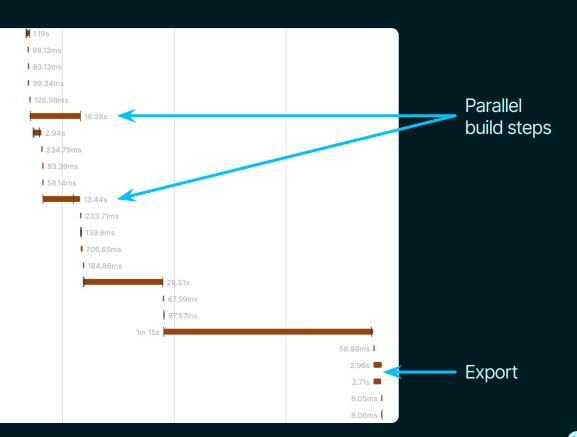






Buildkit output

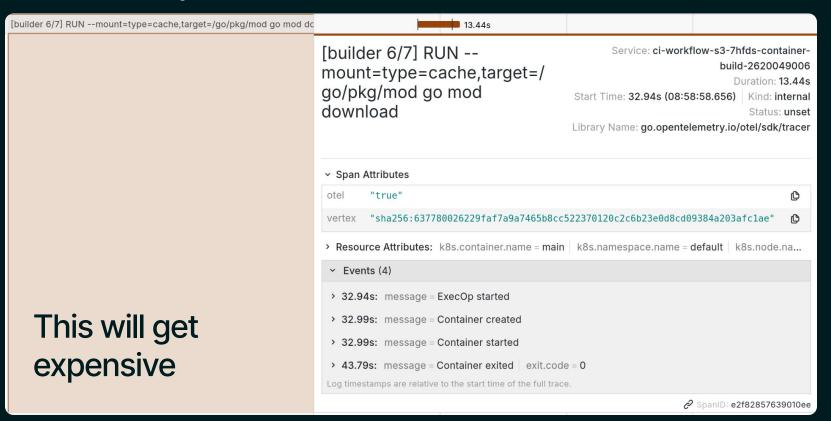
[argo-ui 2/7] RUN apk update && apk add --no-cache git (1.19s) [argocli 2/5] WORKDIR /home/argo (99.13ms) [argocli 3/5] COPY hack/ssh_known_hosts /etc/ssh/ (83.13ms) [argocli 4/5] COPY hack/nsswitch.conf /etc/ (89.34ms) [argo-ui 3/7] COPY ui/package.json ui/yarn.lock ui/ (126.98ms) [argo-ui 4/7] RUN --mount=type=cache,target=/root/.yarn YARN_CACH [builder 2/7] RUN apk update && apk add --no-cache git make ca-certif [builder 3/7] WORKDIR /go/src/github.com/argoproj/argo-workflows (23 [builder 4/7] COPY go.mod . (83.39ms) [builder 5/7] COPY go.sum . (58.14ms) [builder 6/7] RUN --mount=type=cache,target=/go/pkg/mod go mod do [builder 7/7] COPY . . (233.71ms) [argocli-build 1/4] RUN mkdir -p ui/dist (139.6ms) [argo-ui 5/7] COPY ui ui (706.65ms) [argo-ui 6/7] COPY api api (184.86ms) [argo-ui 7/7] RUN --mount=type=cache,target=/root/.yarn YARN_CACH [argocli-build 2/4] COPY --from=argo-ui ui/dist/app ui/dist/app (67.59m [argocli-build 3/4] RUN touch ui/dist/app/index.html (87.57ms) [argocli-build 4/4] RUN --mount=type=cache,target=/go/pkg/mod --mc [argocli 5/5] COPY --from=argocli-build /go/src/github.com/argoproj/ar exporting to image (2.96s) export layers (2.71s) nemotes.docker.resolver.HTTPRequest (8.05ms) (Matter Head (8.06ms)







Buildkit output







Artifact transfer time

argoexec load artifacts (13.64μs)13.64μsargoexec save artifacts (266.17ms)266.17msargoexec load artifacts (824.49ms)824.49ms

The artifact here is the git repo.
Curious that it takes **3 times** as long to load as it does to save.

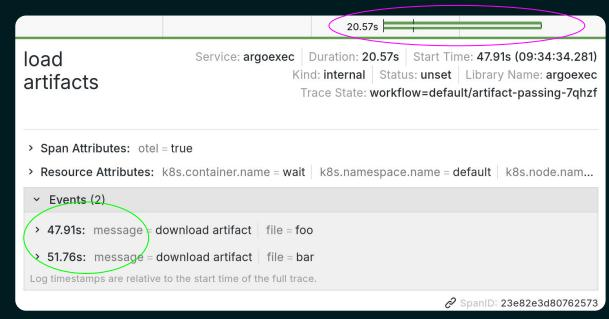






Artifacts again





Events: timestamp + data within a span





As a developer I'd like to know more...

Going back to the initial DAG Diamond...








As a developer I'd like to know more...

node (31.28s) node-phase (10.02s) node-phase (21.26s) argoexec init-container (92.79ms) load artifacts (3.85µs) wait-container (20.06s) createTaskResult (13.13ms) save artifacts (18.81µs) createTaskResult (10.5ms) patchTaskResult (5.29ms) wait (20.02s) dag-diamond-mk2js-echo-8163044 argocon (5s) party (5s) workflows-controller operate (4.3ms) result-reconcilliation (2.4ms) single-result-reconcilliation (25.05µs) single-result-reconcilliation (34.68µs) single-result-reconcilliation (34.28µs) single-result-reconcilliation (21.26us) dag-diamond-mk2js-echo-8163044 sleep (8s) argoexec patchTaskResultLabels (3.37ms) workflows-controller operate (5.21ms) result-reconcilliation (2.35ms) single-result-reconcilliation (17.66µs) single-result-reconcilliation (31.23us) single-result-reconcilliation (45.89µs) single-result-reconcilliation (20.76us)







What next



https://github.com/pipekit/argo-workflows/tree/tracing-base https://github.com/Joibel/otel-deploy

Aiming for release in 3.7

How do we control traces - can be super noisy

Which things get traced?

Turn it on for this workflow only.

Re-submit with tracing on?

Standards compliance - semconv

 https://opentelemetry.io/docs/specs/semconv/attributes-re gistry/cicd/







Issues during implementation

OpenTelemetry operator doesn't annotate initContainers

Issue #3308

OpenTelemetry SDK expects spans to start and end in the same running binary

Not necessarily the case with the controller restarting





About Pipekit



Scale Argo & Kubernetes with Pipekit

- Direct support from 40% of the active

 Argo Workflows maintainers in the world
- Save engineering time and up to 60% on compute costs
- Add 3 Argo maintainers and 7 Argo contributors to your team
- Serving startups & Fortune 500 enterprises since 2021:

Enterprise Support for Argo:

Ideal for Platform Eng teams scaling with Argo

Control Plane for Argo Workflows:

Ideal for data teams, granular RBAC, and multi-cluster architectures





Find us at the Argo stand in the Project Pavillion

Free Argo/Infrastructure Help & Advice:

Pipekit - Booth T33

Regular Office Hours @pipekit.io/office-hours



