Bookmark: Save

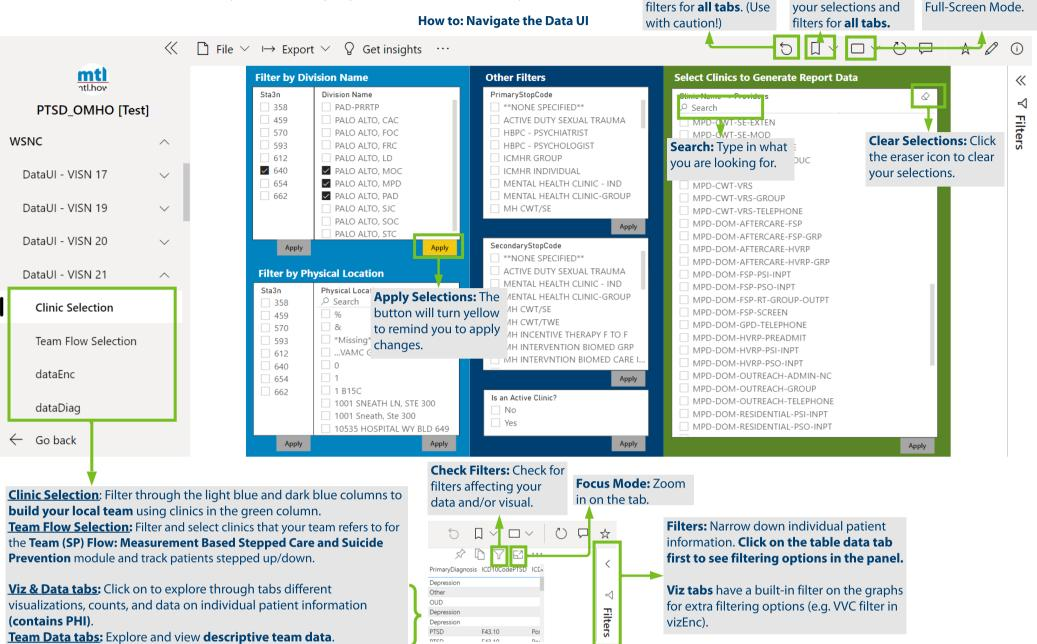
Full Screen: Go into



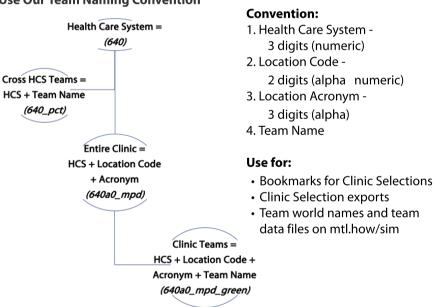
Modeling to Learn Test. Don't guess.

MTL objectives include activites and competencies that...

- 1. Are meaningful for you and align your learning goals with your team.
- 2. Develop systems thinking skills to help you see how several things fit together, & understand causes hard to see without data & modeling resources.
- 3. Make VA data, initiatives, and standards transparent to you.
- 4. Empower you to realize ongoing improvements in team quality of care & work life. **Reset:** Reset all your

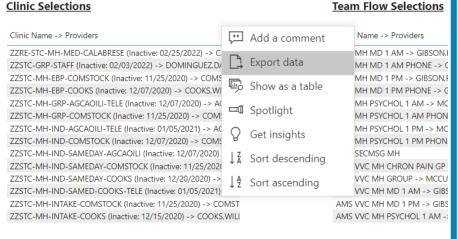






Export Team Data (Clinic Selections and Team Flow Selections) for Sim UI

- 1. Click on the "View Clinic Selections" tab in the Data UI.
- 2. Hover over the "Clinic Selections" table until you see the 3 dots.
- 3. Click on the 3 dots and click "Export data".



- 4. Keep the default selections as is and click "Export".
- 5. Save and name the file using our Team Naming Convention and post the export for the team in their MS Teams Channel.

Create or Update Bookmark for Clinic Selections

Create a bookmark after making Clinic Selections and Team Flow Selections:

PTSD OMHO [Prod... DataUI - VISN 17 | Data updated 4/3/22 ∨

File ∨ I→ Export ∨ ② Get insights ···

Filter by Division Name

Sta3n Division Name | PrimaryStopCode | **NONE SPECIFIED**

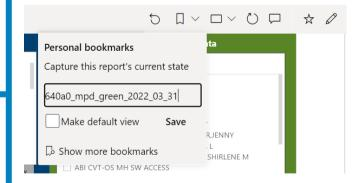
Select Clinics to Generate Report Data

Clinic Name -> Providers | Search

1. Navigate to the upper right-hand corner of the gray header, click on the bookmark icon $\square \vee$.

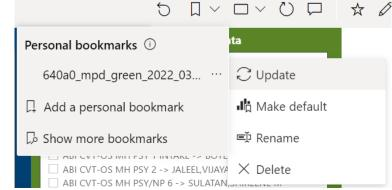
2. Click "Add a personal bookmark" and type our team naming convention and the date and click "Save".

(e.g. 640a0_mpd_green_2022_03_31)



Update an existing bookmark with new clinic selections:

- 1. Click into your existing bookmark and update the clinic selections and/or Team Flow Selections. (Tip: Remember to click the yellow "Apply" button once you're done!)
- 2. In the bookmark icon, select the 3 dots next your bookmark and click "Update".



3. Rename the bookmark's date and export the selections and save/post the file in the Team's Channel.