ECE 350 Real-time Operating Systems



Lecture 8: Caching

Prof. Seyed Majid Zahedi

https://ece.uwaterloo.ca/~smzahedi

Outline

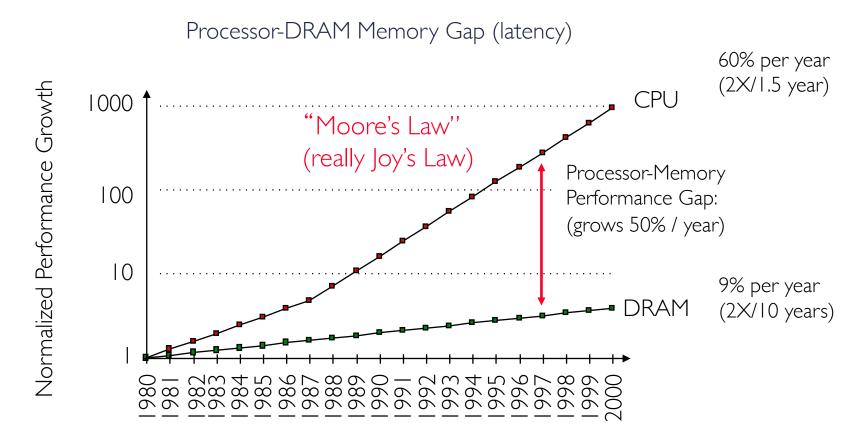
- Principle of locality
 - Temporal locality: Locality in time
 - Spatial locality: Locality in space
- Cache organizations
 - Direct-mapped, set-associative, fully-associative
- Major categories of cache misses
 - Compulsory, conflict, capacity, coherence
- Translation lookaside buffer (TLB): caching applied to address translation
 - Cache relatively small number of PTEs
 - On TLB miss, page table is traversed

Caching Concept



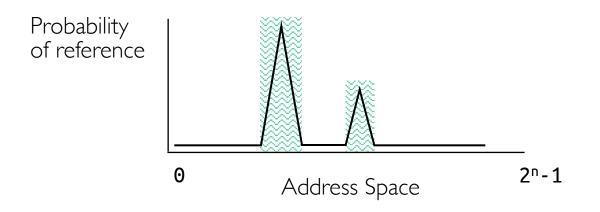
- Cache is repository for copies that can be accessed more quickly
 - Make frequent case fast and infrequent case less dominant
- Caching underlies many techniques used today to make computers fast
 - We can cache memory locations, address translations, pages, file blocks, file names, network routes, etc...
- Only good if
 - Frequent case is frequent enough and
 - Infrequent case is not too expensive

Why Bother with Caching?



Time

Why Does Caching Help?



- Temporal locality (locality in time):
 - Cache recently accessed data items
- Spatial locality (locality in space):
 - Cache contiguous blocks

Some Terminology

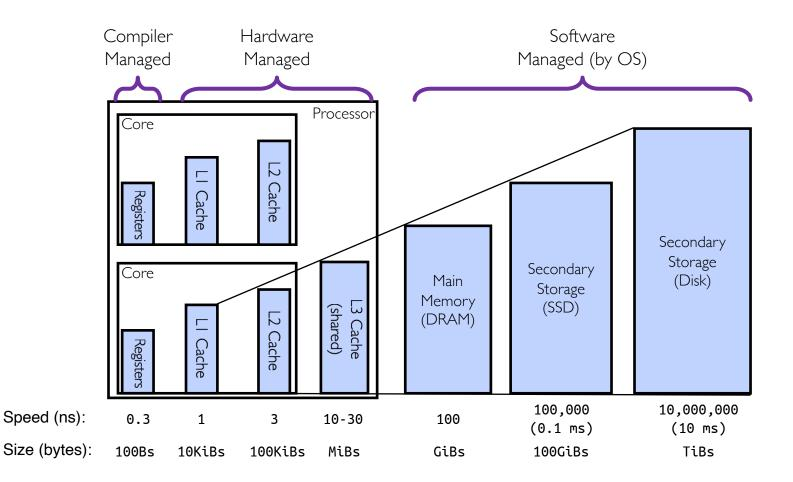
- Block: group of spatially contiguous and aligned bytes (words)
 - Typical sizes are 32B, 64B, 128B
- Hit: access cache and find what we want
 - Hit time: time to hit (or discover miss)
- Miss: access cache and fail to find what we want
 - Miss time: time to satisfy miss
 - Misses are expensive (take a long time) \Rightarrow try to avoid them
 - But, if they happen, amortize their costs ⇒ bring in more than just specific word you want ⇒ bring in whole block (multiple words)

Some Terminology (cont.)

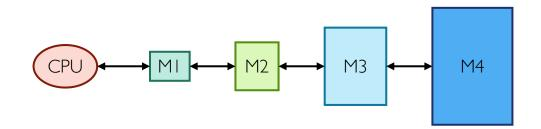
- Hit rate = num of hits / (num of hits + num of misses)
 - Miss rate = 1 hit rate
 - High hit rate means high probability of finding what we want
- Average access time = hit rate x hit time + miss rate x (hit time + miss time)
 = hit time + miss rate x miss time
- Problem: hard to get low hit time and miss rate in one memory structure
 - Large memory structures have low miss rate but high hit time
 - Small memory structures have low hit time but high miss rate
- Solution: use hierarchy of memory structures

Memory Hierarchy of Modern Computer Systems

• Goal: bring average memory access time close to LI's



Abstract Hierarchy Performance



Miss time at level X = Average access time at level X + 1

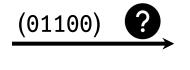
Avg. memory access time = Avg-time_{MI}

- = Hit-time_{MI} + (Miss-ratio_{MI} × Miss-time_{MI})
- = Hit-time_{M1} + (Miss-ratio_{M1} × Avg-time_{M2})
- = Hit-time_{M1} + (Miss-ratio_{M1} × (Hit-time_{M2} + (Miss-ratio_{M2} × Miss-time_{M2})))
- = Hit-time_{M1} + (Miss-ratio_{M1} × (Hit-time_{M2} + (Miss-ratio_{M2} × Avg-time_{M3})))

= ...

Caching Questions

- 8-byte cache, 32-byte memory, | block = 1 byte
- Assume CPU accesses 01100



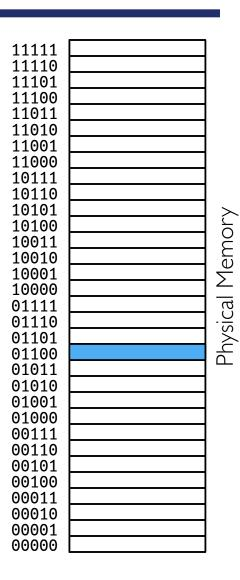
	0.000
11	
10	
01	
00	
11	
10	
01	
00	

Cache

• How do you know whether byte @ 01100 is cached?

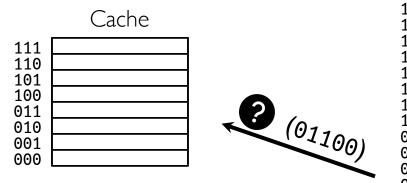
1111000

0

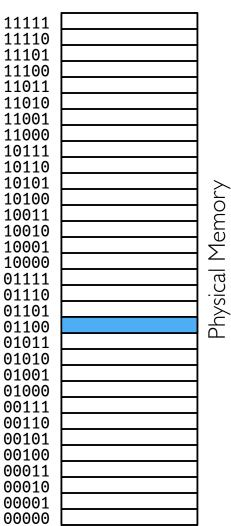


Caching Questions (cont.)

- 8-byte cache, 32-byte memory, | block = 1 byte
- Assume CPU accesses 01100

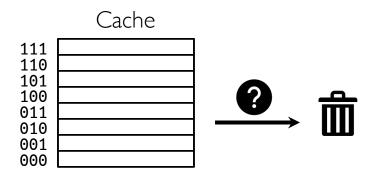


- How do you know whether byte @ 01100 is cached?
- If not, at which location in cache should it be placed?

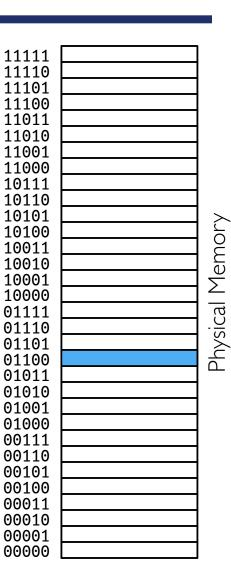


Caching Questions (cont.)

- 8-byte cache, 32-byte memory, | block = 1 byte
- Assume CPU accesses 01100



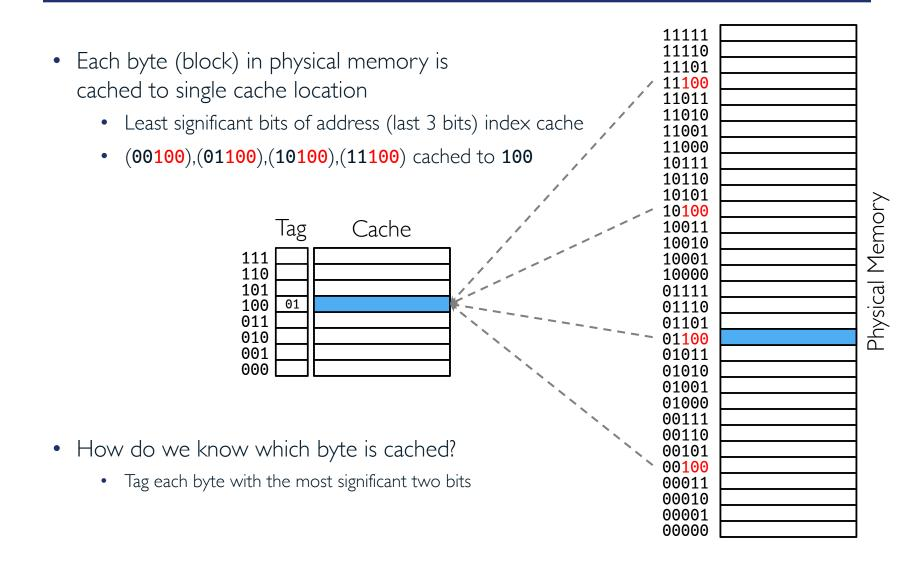
- How do you know whether byte @ 01100 is cached?
- If not, at which location in cache should it be placed?
- If cache is full, which cached byte should be evicted?



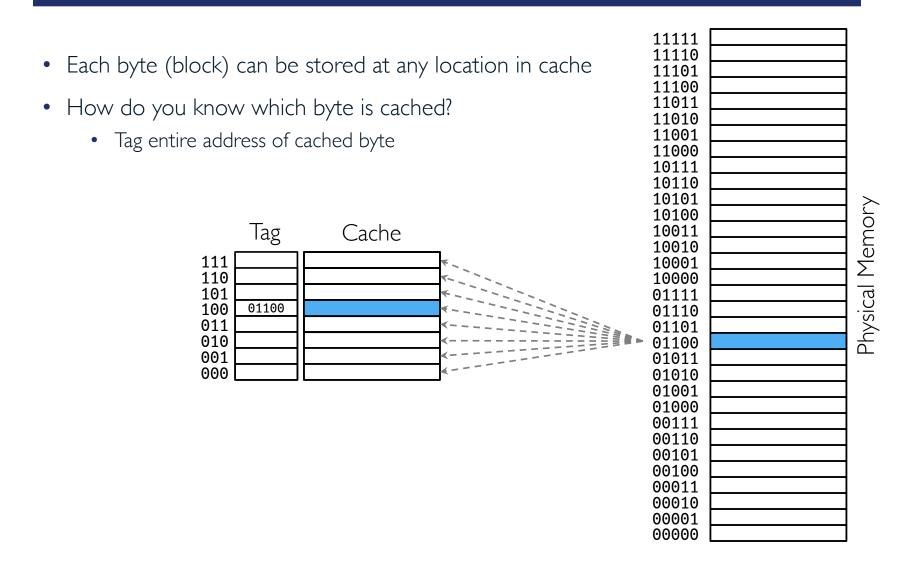
Where to Put Blocks in Cache?

- Divide cache into disjoint sets of blocks
 - There is I-to-I mapping from block address to set
- M-way set-associative cache: each set holds M number of blocks
 - E.g., 4 blocks per set \Rightarrow 4-way set-associative cache
- Fully-associative cache: whole cache has just one set
 - + Most flexible
 - – Longest access latency
- Direct-mapped cache: each set has one block (= I-way set-associative)
 - + Shortest access latency
 - - Least flexible

Example: Direct-mapped Cache



Example: Fully-associative Cache

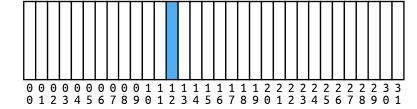


Where to Put Blocks in Cache? (cont.)

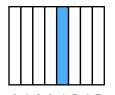
• Example: where is block 12 placed in 8-block cache?



Block address



Direct-mapped Block 12 can go only into block 4 (12 mod 8)



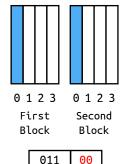
Set number

01234567



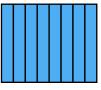
2-way set-associative

Block 12 can go anywhere in set 0 (12 mod 4)





Fully-associative Block 12 can go anywhere



000000000



How is Block Found in Cache?

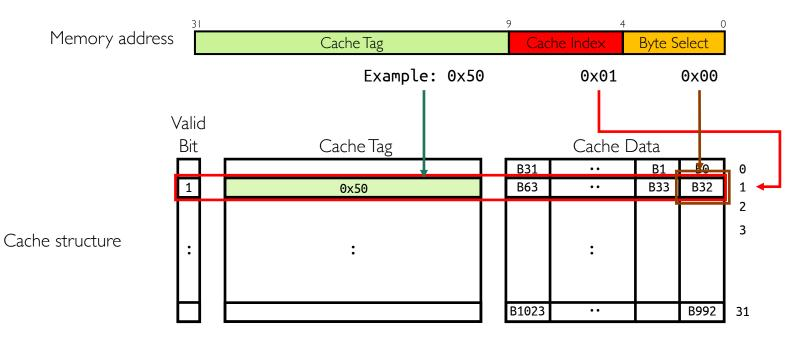
Memory address



- Byte select field used to select data within block
 - Offset of byte in block
- Cache index used to lookup candidate blocks in cache
 - Index identifies set
- Cache tag used to identify actual copy among candidate blocks
 - If no candidate matches, then declare cache miss

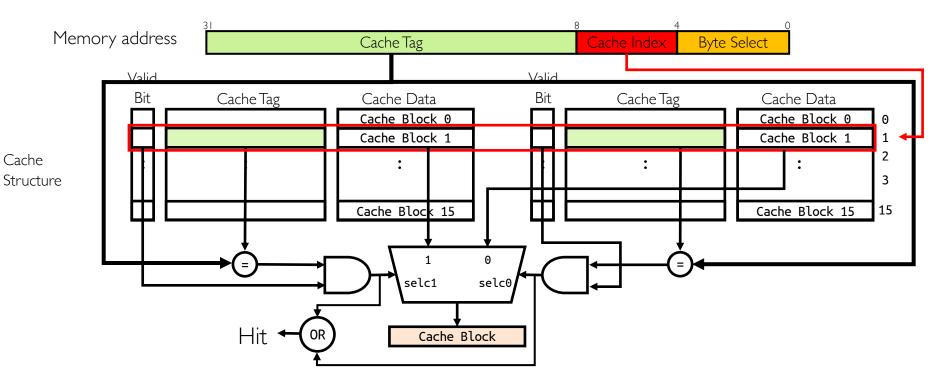
Direct-mapped Cache

- Direct-mapped 2^N byte cache with block size of 2^M bytes
 - Uppermost (32 N) bits of address are cache tag
 - Lowest M bits are byte select, rest are cash index
- Example: 1KiB direct-mapped cache with 32B blocks
 - $Log_2 32 = 5$ bits for byte select, $32 Log_2 1024 = 22$ bits for cache tag
 - 32 5 22 = 5 bits for cache index



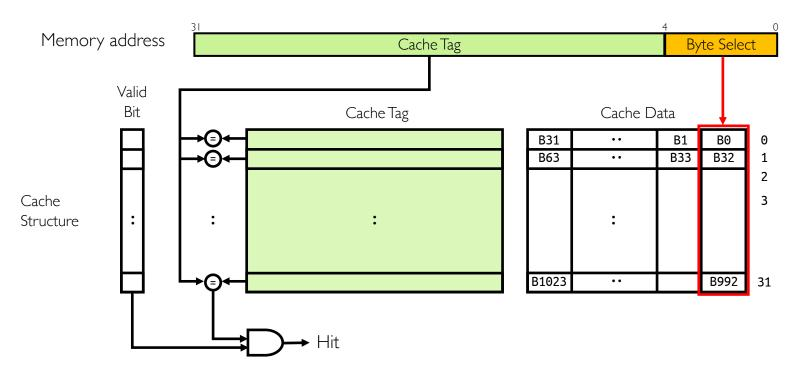
Set-associative Cache

- 2^K-way set-associative **2^N byte** cache with block size of **2^M bytes**
 - Lowest M bits for byte select, (32 N + K) bits for cache tag, rest for cache index
 - 2^K direct-mapped caches operates in parallel
- Previous example, now with 2-way set-associativity
 - Cache Index selects "set" from cache, there are 16 sets \Rightarrow 4 bits for index



Fully-associative Cache

- Every cache block can hold any memory block
 - Address does not include cache index
 - Compare cache tags of all cache blocks in parallel
- Previous example now with fully-associative cache



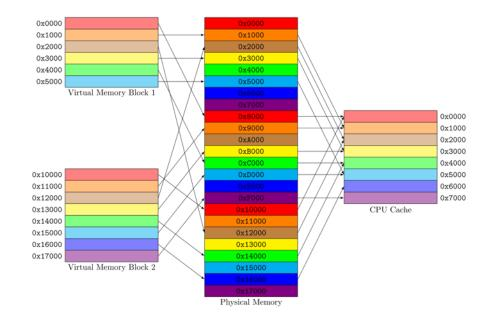
Effective Cache

- Consider 2-MiB, 8-way-set-associative cache and 4KiB physical pages
- Suppose HW uses low-order bits of physical address to index cache
- Suppose process A is allocated physical pages that are separated by 256KiB
- How much cache capacity process A can effectively use?
 - Bytes in memory that are separated by 256KiB are mapped to same cache set
 - A will only be able to use 32KiB (4KiB pages times 8-way set associativity)
 - A can only use less than 2% of cache!



Page Coloring

- Physical pages are given colors
- Pages with same color will be mapped to the same set in cache
 - In above example, there will be 64 different colors (256KiB divided by 4KiB pages)
- Kernel maps sequential virtual pages to physical pages with different colors
 - Sequential pages in virtual memory do not contend for the same cache set



Possible Sources of Cache Misses

- Compulsory (cold)
 - Cache hasn't seen this block before (start or migration of process)
 - "Cold" fact of life: not whole lot you can do about it
- Capacity
 - Cache cannot contain all blocks accessed by program
 - Solution: increase cache size
- Conflict (collision)
 - Multiple memory locations mapped to the same cache location
 - Solution I: increase cache size
 - Solution 2: increase associativity (no conflict misses in fully-associative cache)
- Coherence (invalidation)
 - Other process (e.g., I/O) updates memory

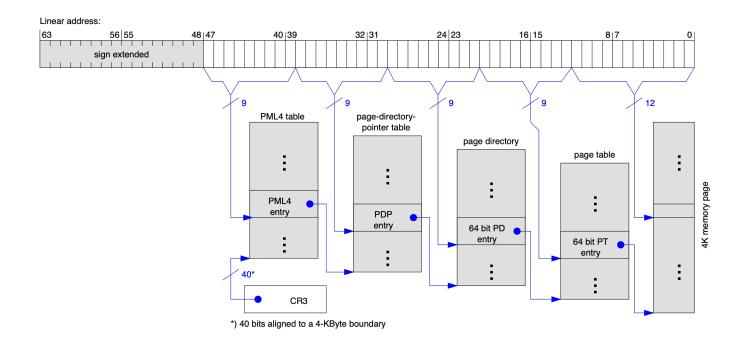
Replaced Policy on Cache Miss?

- Easy for direct-mapped: only one possibility
- For set-associative or fully-associative
 - Random
 - Least Recently Used (LRU, more on this later)

What Happens on Write?

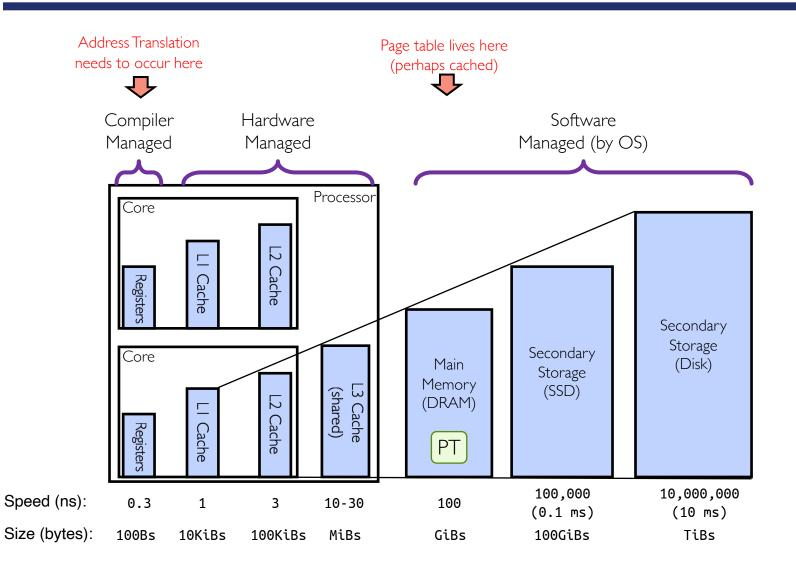
- Write-through: write to both cache and lower-level memory
 - + Read misses cannot result in writes
 - - Processor held up on writes unless writes are buffered
- Write-back: write only to cache
 - Modified cache block is marked dirty
 - On replacement, dirty block is written to lower-level memory
 - + Repeated writes are not sent to DRAM
 - + Processor not held up on writes
 - – More complex
 - - Read miss may require writeback of dirty data

Caching Address Translations



- Cannot afford to translate on every access
 - At least five DRAM accesses per actual DRAM access
 - Or: perhaps I/O if page table partially resides on disk!
 - Even worse, what if we use caches to make memory access faster than DRAM access?

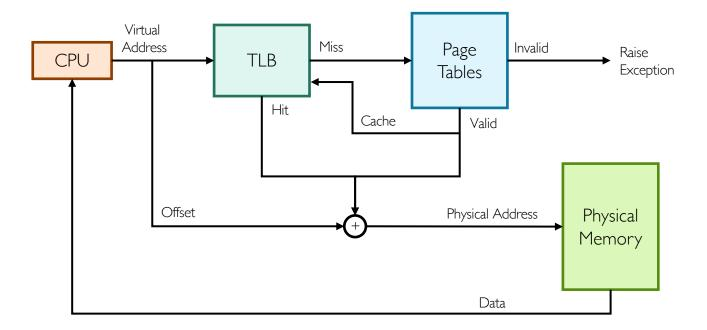
Recall: Memory Hierarchy



Translation Lookaside Buffer (TLB)

- Main idea: cache recent virtual page number to physical page number translations
- TLB hit provides physical address without reading any of page tables!
 - Caches end-to-end result
 - Even if translation involved multiple levels
- Does page locality exist?
 - Instruction accesses: sequential accesses \Rightarrow Frequent accesses to the same page \Rightarrow Yes!
 - Stack accesses: definite locality of reference \Rightarrow Yes!
 - Data accesses: less page locality, but still some \Rightarrow Yes, so so!

TLB: Caching Applied to Address Translation



TLB Consistency with PTEs

- If PTE permission is reduced: TLB entry should be invalidated
 - Early computers discarded entire TLB
 - Modern architectures allow removal of individual entries
- If PTE permission is added: nothing needs to be done
 - E.g., changing invalid to read-only or read-only to read-write
 - Any reference would cause exception, OS removes TLB entry
- If PTE is invalidated: TLB entry should be invalidated too
 - E.g., swapping out page from memory to disk (more on this later)

Accessed and Dirty Bits

- TLB entries generally don't have accessed bit
 - If address is cached in TLB, it already should have been accessed
 - Page-table walk sets accessed bit of PTE on TLB miss
- TLB entries do have dirty bit
 - When write misses in TLB, page-table walk sets dirty bit in PTE and TLB
 - Even when write hits in TLB, page-table walk is necessary to set dirty bit if it isn't set
 - If dirty bit is set in TLB, no page-table walk is necessary (saving memory bandwidth)
- Do we really need dirty bit in PTE and TLB?
 - No! OS can emulate it (e.g., BSD Unix)
 - Initially, mark all pages as read-only
 - On write, trap to OS, set software dirty bit, and mark page as read-write
- Do we really need access bit in PTE?
 - No! OS can emulate it
 - Initially, mark all pages as invalid
 - On read, trap to OS (invalid), set software access bit, and mark page read-only
 - On write, trap to OS (invalid or read-only), set software access and dirty bits, mark page read-write

Homonyms

- Definition: single virtual address mapped to different physical addresses
- Problem:TLB entries are invalid after context switching to another process
- Solution I: invalidate all TLB entries
 - + Simple
 - - Expensive (what if switching frequently between processes)
- Solution 2: tag each TLB entry with process-context identifier (PCID)
 - + Less expensive
 - – Needs extra hardware

TLB Shootdown

		Process ID	VirtualPage	PageFrame	Access
Processor 1 TLB	=	0	0x0053	0x0003	R/W
THOUGSSON THED	=	1	0x40FF	0x0012	R/W
Processor 2 TLB	=	0	0x0053	0x0003	R/W
	=	0	0x0001	0x0005	Read
Processor 3 TLB	=	1	0x40FF	0x0012	R/W
	=	0	0x0001	0x0005	Read

- If processor I updates process O's PTE for page 0x53, then it should
 - Remove old entry from its TLB
 - Send inter-processor interrupt to other processors telling them to remove their old entries
- Shootdown is complete once all processors verify that their old entry is removed
- TLB shootdown overhead increases linearly with number of processors

What Happens on TLB Miss?

- Hardware-traversed page tables
 - On TLB miss, hardware walks through current page tables to fill TLB (could be multiple levels)
 - Valid PTE: Hardware fills TLB and processor never notices
 - Invalid PTE: CPU raises page fault \Rightarrow Kernel decides what to do next

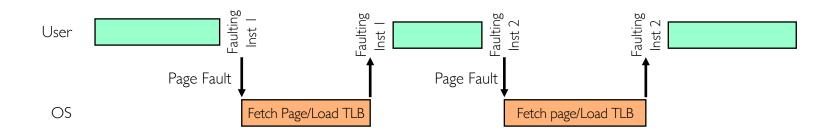
- Software-traversed page tables
 - On TLB miss, CPU raises TLB fault
 - Kernel walks through page table(s) to find PTE
 - Valid PTE: Fills TLB and returns from fault
 - Invalid, internally calls page fault handler

TLB Fault and Page Fault Exceptions

- Unlike interrupts, exceptions are synchronous, caused by particular instruction
 - E.g., TLB fault or page fault, divide by zero
- In general, faulting instruction needs to be *restarted* after exception is handled
- Side effects of faulting instruction need to be undone
 - Example: push 10
 - What if page fault occurs when write to stack pointer?
 - Was **sp** incremented before or after page fault?
- Partially executed instructions should also be undone in out-of-order execution
 - Example I: mul r1, r2, r3
 bne r1, r4, loop
 ld r5,(r6)
 - What if it take many cycles to see if r1 = r4, but load has already caused page fault?
 - Example 2: div г1, г2, г3
 - ld r4, (r5)
 - What if it takes many cycles to discover divide-by-zero, but load has already caused page fault?

Precise Exceptions

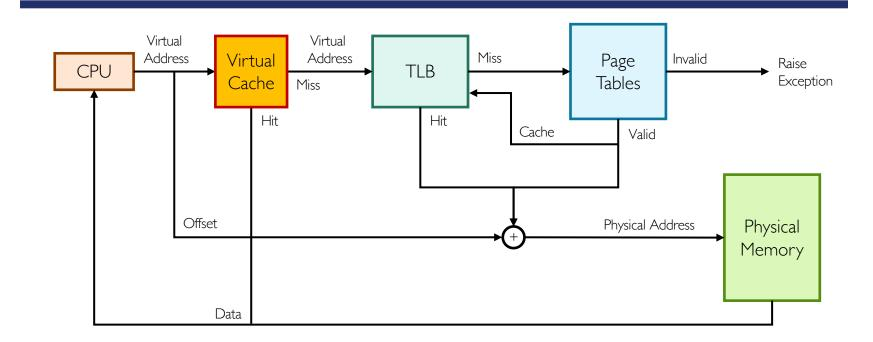
- Instructions retire when their results become visible in architectural state
 - E.g., processor registers, memory, etc.
 - Architectural state ≠ micro-architectural state (e.g., caches)
- To implement precise exceptions, instructions should retire in program's sequential order
 - Execution could still be out-of-order
- Exception should only be raised when faulting instruction tries to retire
 - All instructions before faulting instruction should have already retired
- When exception is raised, architectural state should be preserved
 - Faulting instruction and all following instructions act as if they have not even started



Improve Efficiency Even More!

- TLB improves performance by caching recent translations
- How to improve performance even more?
 - Multi-level TLBs
- What is the cost of first-level TLB miss?
 - Second-level TLB lookup
- What is the cost of second-level TLB miss?
 - x86: 2-4 level page table walk

Virtually-addressed Cache



- Too slow to access TLB before looking up address in memory
- Instead, add virtually-addressed cache (virtual cache)
- In parallel, access TLB to generate physical address in case of cache miss

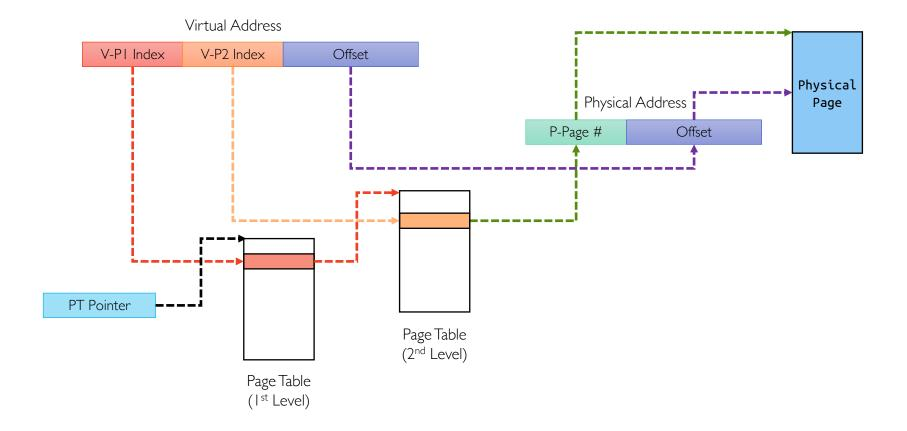


- Definition: different virtual addresses mapped to same physical address
 - Could be in same virtual address space or different virtual address spaces
 - E.g., **mmap()** same file multiple times in same process or once in multiple processes
- Aliasing problem: synonyms could be mapped to different locations in virtual cache
- Typical solution: virtually-indexed-physically-tagged virtual cache
 - Map synonyms to the same cache set (kernel ensures assigned VAs agree in index bits)
 - Tag each virtual cache block by physical address
 - Lookup virtual cache and TLB in parallel
 - Update/invalidate other copies if physical address from TLB matches multiple entries
- Synonym problem could affect any HW structure that deals with memory accesses
 - E.g., load with synonym VA misses in store buffer if entries are tagged by VA and PID

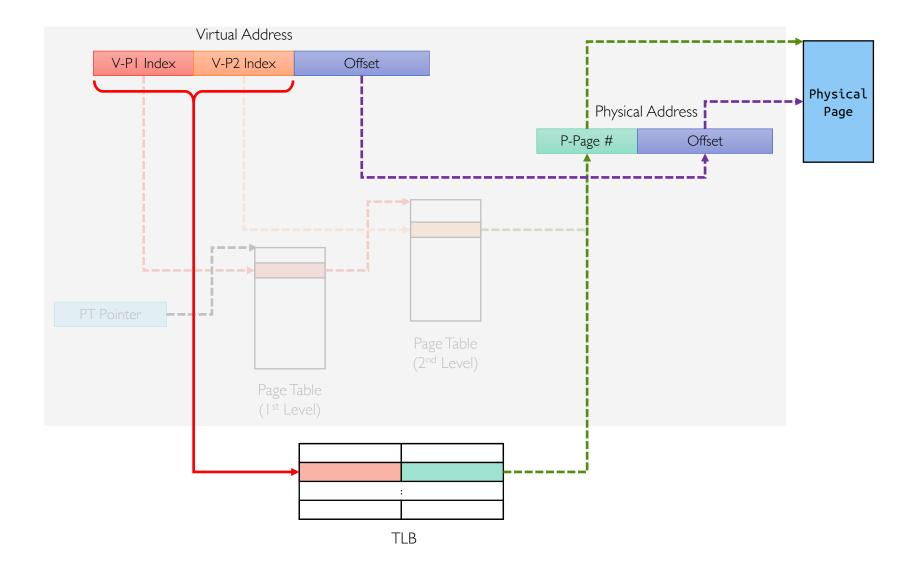
Aside: Memory-mapped Files

- Traditional I/O involves explicit transfers between buffers in process address space to/from regions of file
 - This involves multiple copies into caches in memory, plus system calls
- OS can map region of file into empty region of process address space
 - Implicitly *page it in* when we read it
 - Write it and eventually page it out
- Executable files are treated this way when we **exec** the process

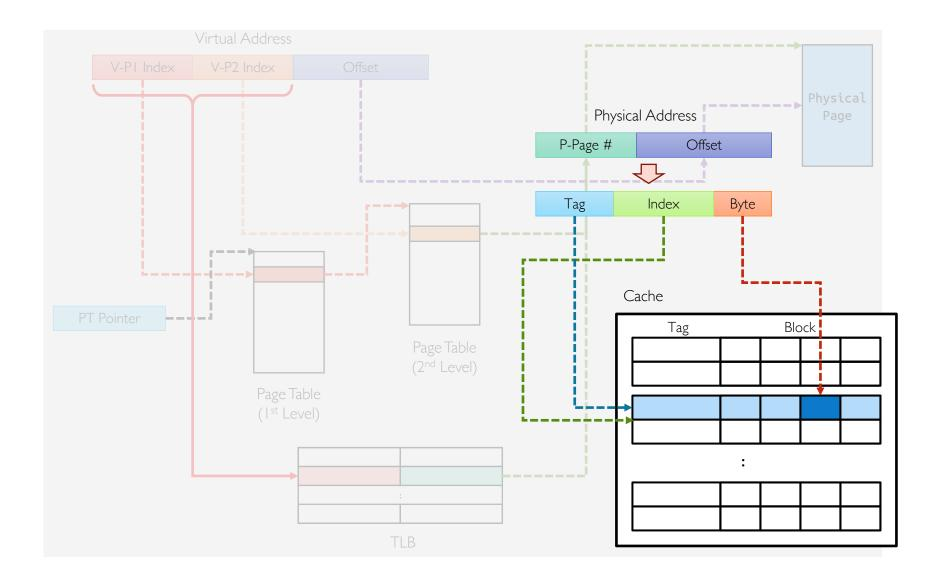
Putting it Together: Address Translation



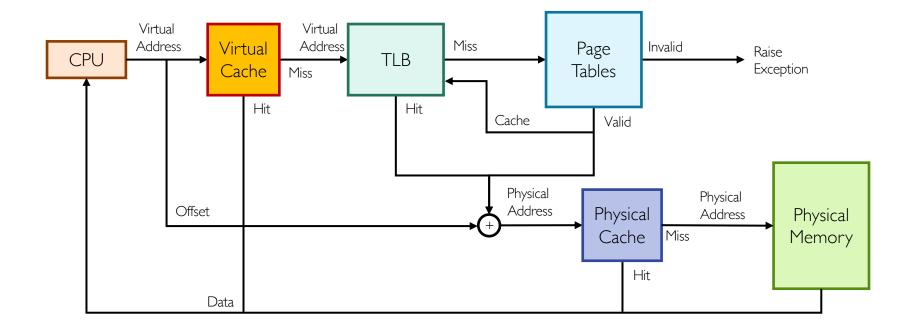
Putting it Together: TLB



Putting it Together: Physical Cache

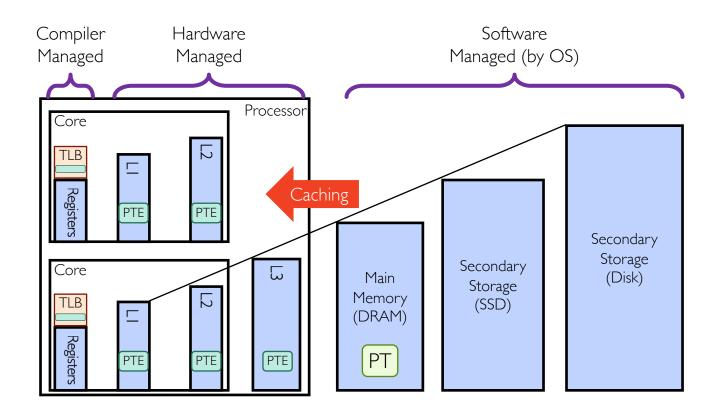


Putting it Together: Page Table, TLB, and Caches

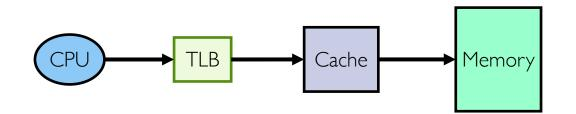


Recall: Memory Hierarchy

• Can TLB misses get resolved without ever going to main memory?




TLB Set Associativity



Average memory access time = hit-time_{TLB} + (miss-ratio_{TLB} × miss-time_{TLB})

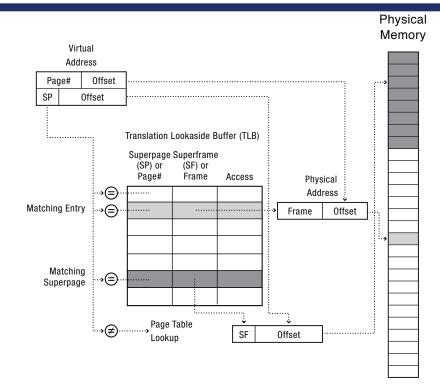
- TLB hit time is added to all memory accesses
- Should TLB be direct-mapped or have low associativity?
 - No!TLB needs to have very few conflicts!
 - Miss time is extremely high!
- TLBs are typically fully-associative
 - Significantly reduce conflict misses in return for slightly higher hit time

Do TLBs Always Improve Performance?



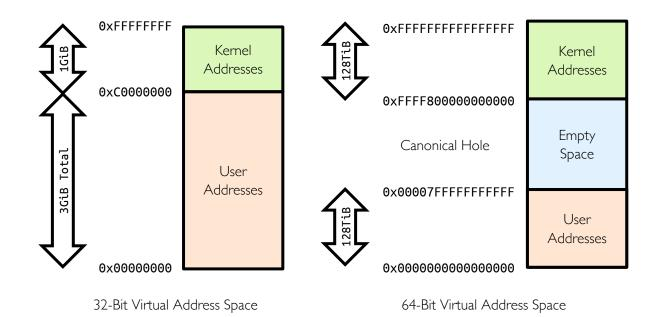
- Example: for HD displays, video frame buffer could be large
 - E.g., 4k display: 32 bits \times 4K \times 3K = 48MiB (spans I 2K of 4KiB pages)
- Even large on-chip TLB with 256 entries cannot cover entire display
- Each horizontal line of pixels could be on on page
- Drawing vertical line could require loading a new TLB entry

Superpages: Improving TLB Hit Rate



- Reduce number of TLB entries for large, contiguous regions of memory
 - Represent 2 adjacent 4KB pages by single 8KB superpage
- By setting a flag, TLB entry can be a page or a supperpage
 - E.g., in x86: 4KB (12 bits offset), 2MB (21 bits offset), or 1GB (30 bits offset)

Linux Virtual Memory Map Prior to KPTI Patch



Address space of user process includes kernel memory

- Kernel memory is protected from user process by owner bit
- + On system calls or interrupts, kernel page tables are always present
 - Mitigating context-switch overheads (e.g., TLB flush, page-table swapping, etc.)
- - It exposes serious security vulnerabilities that have been exploited by various attacks
 - E.g. Meltdown and Spectre attacks

Meltdown Attack: Background



- Branches can significantly slow down out-of-order execution
 - E.g., processor has to wait for many cycles to determine direction of conditional jump
- To speed up out-of-order execution, modern processors implement branch predictors (BP)
 - BP predicts whether conditional branch will be taken before its execution
 - Predictions are usually based on previous executions of the branch
 - Processor executes next instructions speculatively
 - On branch misprediction, processor rolls back speculatively-executed instructions
 - Their results do not change architectural state

Meltdown Attack

- Meltdown was announced in 2018
- It affects Intel x86, IBM Power, and some ARM processors


```
char array[256 * 4096]; // Skip 4096 to avoid HW cache prefetch
flush_cache(array); // Make sure array is not cached
try { // catch and ignore SIGSEGV (illegal access)
    char result = *(char *)kernel_address; // Segmentation fault
    char dummy = array[result * 4096]; // Leak info!
} catch(){;} // Could use signal() to catch SIGSEGV
for (int i = 0; i < 256; i++)
    if (is_in_cache(array[i * 4096]))
        printf("%d\n"); // found byte at kernel_address</pre>
```

- Kernel page-table isolation (KPTI) patch was released to mitigate Meltdown
 - Without PCID tag in TLB, KPTI needs to flush TLB twice on syscall and interrupts (800% overhead!)
 - Need at least kernel v4.14 which utilizes PCID tag in new HW to avoid flushing

Summary

- Principle of locality
 - Programs access small portion of address space at any instant of time
- Cache organizations
 - Direct-mapped, set-associative, fully-associative
- Three (+1) major categories of cache misses
 - Compulsory, conflict, capacity, coherence
- TLB: caching applied to address translations
 - Cache relatively small number of PTEs
 - Fully-associative (since conflict misses expensive)
 - On TLB miss, page table is traversed and if PTE is invalid, cause page fault
 - On change in page table, TLB entries must be invalidated







 Slides by courtesy of Anderson, Ousterhout, Sorin, Asanovic, Culler, Stoica, Silberschatz, Joseph, and Canny